


Stop searching for a needle in the haystack

Let PowerTrack find it for you

As a performance engineer for a clean energy portfolio, you are responsible for identifying strategic energy losses that no one else can detect – and data integrity is the foundation of your work.

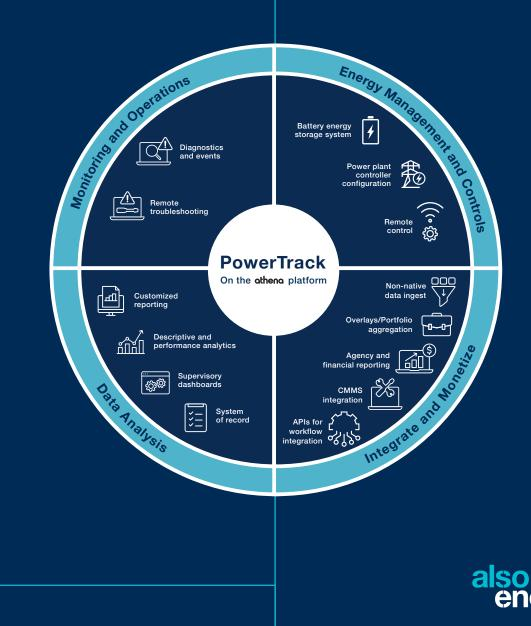
That's where PowerTrack, AlsoEnergy's application for clean energy portfolio management and optimization, comes in. Coupled with robust reporting and analytics tools, PowerTrack provides clean, quality data. This means PowerTrack does the heavy lifting so that you can concentrate on the root cause analysis of underperformance. Performance engineer flier



Better data, better analysis

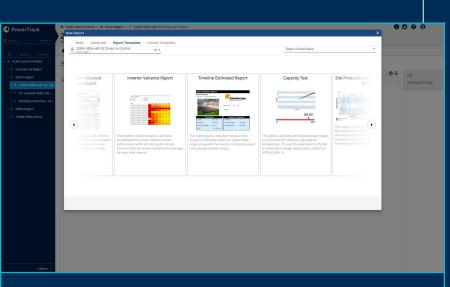
PowerTrack provides simple identification of long-term trends to help you efficiently maximize uptime and financial performance of the entire portfolio. With an intuitive user interface, PowerTrack provides macro to micro resolutions of the portfolio, fleet, and assets so that you can get an at-a-glance view or dive down into an individual piece of hardware.

- Site dashboard overview, with device and failure analysis testing
- Automated prioritization of lowest performing assets
- Templated and customized reporting and charting to identify performance deviation and underperformance sources
- Tools to quickly perform root cause analysis of losses, such as energy loss waterfalls
- Simple and personalized data export for additional data cleaning, filtering, and analysis
- Individual hardware drilldown, such as inverter performance, ranking, and heatmaps
- Multiple models for calculating expected energy (i.e., original, 8760, as built) and for benchmarking



Essential features for performance engineers

While high signal-to-noise ratios and remote troubleshooting enable O&M providers to rapidly identify critical hardware faults, PowerTrack offers premium features for performance engineers to meet the more challenging tasks of identifying longterm performance losses and trends.



On-demand, customized, and automated reporting, such as site production and losses and inverter variance, helps identify causes of underperformance.

PowerTrack	Sulliva	nson > œ Smalt 16 > e 0 n 16	Celadon 20 > 🗇 Med	lum Tusc	an red 22 > 🕈 Sulliv	an 16	
caruta Inenne -	Site						
II Recent Favorites	🙆 Overview	Operations	🖽 Analysis	Rep	oorts 🖿 Files	👂 Conf	
🛩 🖻 Celadon 20	Chart Builder	Energy Loss Waterfall	Production Hiera	irchy	Inverter Heatmap	Rule Tool	
> 🖻 Gadet 19	V Summer TO					E41	
> 🕅 Celadon Green 20	▶ □ Inverter			Built-in	Production	Solar Tracker	
Celiforn Green 20	Product			ustom	Weather	Solar Tracker	
> 🖴 Chestnut 21	► Weather	r station (41) av monitor (170)	1		Financial View	Tracker Error	
> Dark pastel green 21	> Data car				Building Profile	Tracker Lost E	
our buik parter green ar	🖛 🏽 Solar tra				Trackers		
> 🖻 Deep saffron 20		in 16 Solar tracker 0 in 16 Solar tracker 1					
> 😁 Drab 20		in 16 Solar tracker 2			Site Aggregate		
- CL 018020		in 16 Solar tracker 3 in 16 Solar tracker 4			Summary		
> 🗇 Dust storm 21		in 16 Solar tracker 5 in 16 Solar tracker 6			Admin		
> 🖻 Medium red-violet 20	C Suliver	in 16 Solar tracker 7 in 16 Solar tracker 8			Alert		
Y 🖶 Medium Tuscan red 22	C Sullver	in 16 Solar tracker 9 in 16 Solar tracker 10 in 16 Solar tracker 11					
> ⊗ Sullivan 16 🛛 🏠		eek Month Year Lifetim	e 4 May 16, 2022 - Maj	18, 2022	RAW 1 MIN	S MIN 15 M	
🕨 🖻 Pale cerulean 24	E []						
> 😢 Purple taupe 20				-			
> 🖻 Rich black 25	60 -			12-03-16 15			
🔸 🏦 Shocking pink 19	25	4	1	deal tit arg	ge. 17.51 Degrees		
> 📾 Sienna 19	Degrees				13		
> 🖻 Silver 19			/				
🗯 🗇 Turquoise blue 19	-25 -		/				
> 💩 Upsdell red 20	-90 -						
> 🖻 Wisteria 24	00:00 12:00 16 May 16 May				00:00 17 May		
> 69 Medium violet-red 21							

Interactive, built-in charting, such as tracker angle and RMS error, actual versus modeled production, and more, help analyze performance deviations while customized charting enables selection of specific hardware registers and aggregation methods.

s:/api.alsoenergy.com/sw	ragger/ flowagger.json	
lerts		~
NO21 /Alerts/	(alertId) upphers must sin anot un	a
uth		~
1021 /Auth/tai	keel dooy data is a ferrour excitated	ŵ
1031 /Arth/lag	gibit Endpoint used to log ourset user out.	ŵ
harts		~
Cel /Darts/	(chart1d)/Data Ger Countons liment on Count D	÷.
uti /Darts/d	Custom/{customChartIds}/Data Geraconartium acquiquey	÷
lata		~
rosi /bata/85	12012 Get hardware date for a steller the specified bin star, this is specific to date that have been aboved a school analy calculated values are unavoidable from this endpoint	ŵ
Fundara -		
ELMERTHS - KEN() - N		hours, 15 minute
Nata	Description	
fornLocalTime string(Mote-time) (every)	yyyy MM-ddTI-H-Ermmas - Jocof Io Emit sils / hardware in neguest	
toLocalTime ttring(State-time) (query)	yyyy-MM-CDTHH.mm:sis - local to first site / hardware in inquest	
bindiaos	Bin size	
etring (query)	Available values : BinUnknown, BinRow, BinSMin, Bin15Min, Bin1Hour, BinDoy, BinMonth, BinYoor	
(ewry) fields	All the fields you are requesting	
(hele)	Earnighthe Moni	
	Exprove the second seco	

A robust REST API, plus self-serve interactive swagger documentation allows flexible integration with preferred 3rd-party software for more in-depth analysis with selfcreated models and internal data flows.



Making clean energy more resilient, manageable, and scalable

AlsoEnergy is unlocking the energy market by simplifying the management of clean power using monitoring and controls with advanced analytics. Our edge-to-cloud platform empowers you to participate in the evolving energy market, maximize the value of clean energy and storage assets, and scale portfolios.

From its founding, AlsoEnergy has led the market in clean energy portfolio optimization, driven by a passionate and innovative team with deep industry expertise.

As one of the first companies to introduce portfolio aggregation, AlsoEnergy set and maintains the industry standard for monitoring and managing clean energy assets. Now in its fifteenth year, AlsoEnergy continues to innovate and empower customers to capitalize on the growing clean energy market. Our global engineering and technical team supports renewable energy assets for companies on five continents, and is comprised of offices in the United States, Germany, India, and Japan.

Industry leaders rely on AlsoEnergy



Industry Leader



Countries

25 GW of Monitored

Power

Years

stem

In February 2022, AlsoEnergy was acquired by Stem, Inc, (NYSE: STEM) the leader in smart energy storage. With the increased coupling of solar and batteries creating new optimization opportunities, the combined company is positioned to lead the transition to a smart energy network, providing energy stakeholders with a unified and leading clean energy intelligence platform for solar and energy storage assets.

